Enhancing the Energy Efficiency and Use of Green Energy in Data Centers

Datacenter Performance Per Energy (DPPE) Enhances Energy Efficiency and Use of Green Energy in Data Centers

This booklet describes the datacenter performance per energy (DPPE) system developed by the Green IT Promotion Council (GIPC), introduces case studies, and explains how to use this metric.



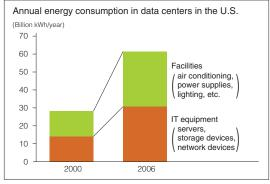


Saving Energy and Using Green Energy in Data Centers

There is an increasing need to save energy and use green energy to reduce environmental impact and energy costs.

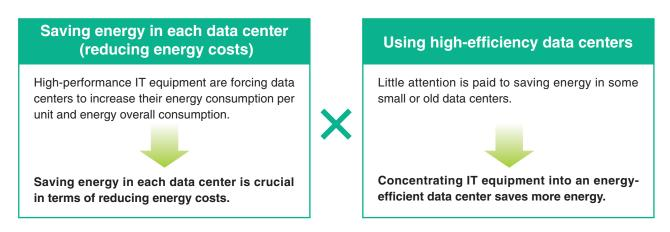
Data centers are consuming ever-more energy as their role expands.

- Information to be managed is drastically increasing due to the expansion of cloud computing services and smart phones.
- According to a report of the U.S. Environmental Protection Agency (EPA), the energy consumed by data centers in the U.S. doubled from 2000 to 2006.
- Urgent action must be taken to curb CO₂ emissions by raising energy efficiency.



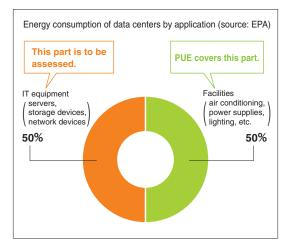
Source: "Report to Congress on Server and Data Center Energy Efficiency Public Law 109-431" (US Environmental Protection Agency (EPA), 2007)

The key to high energy efficiency is to save energy in each data center (reducing energy costs) and to use high-efficiency data centers.



GIPC has worked hard to develop DPPE, a metric for measuring the efficiency of a data center as a whole.

- Before implementing any measures, the efficiency of the data center must be precisely quantified.
- The power usage effectiveness (PUE) is widely used to show the energy efficiency of a data center.
- However, PUE measures the energy efficiency of the facility itself. To improve the overall energy efficiency, it is necessary to improve the efficiency of both the facility and IT equipment.
- To achieve this, GIPC has been developing DPPE.



Green IT Technologies for Enhancing Energy Efficiency of Data Centers

New green IT technologies for enhancing the energy efficiency of data centers are emerging in Japan. A wide variety of solutions won the 2012 Green IT Awards.



Enhancing energy efficiency of the facility including air conditioning, lighting, power supplies / Using green energy

2012 METI Minister's Awards

A power supply for data centers that achieves high efficiency by using a high-voltage direct current (HVDC) and a centralized DC power supply (reducing the number of power supply units of each IT equipment) NTT Data Intellilink Corporation, Japan Radio Co., Ltd., and NTT Data Corporation



2012 Green IT Promotion Council Chairman's Awards

A container-type data center that reduces power by 75% compared with conventional types

IPCORE Lab Inc. and NIPPON FRUEHAUF COMPANY, LTD.



2012 METI Commerce and Information Policy Director-General's Awards

A container data unit cooled by open air at low cost that is suitable for cloud computing, easy to scale up, and efficiently accommodates servers

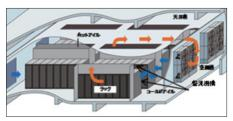
Internet Initiative Japan, Inc.



2012 Green IT Award Judging Committee Special Awards

An air-conditioning system that blows cold air from the wall of the server room and uses only a third of the blast pressure of existing floor-blowing air-conditioning systems

Takasago Thermal Engineering Co., Ltd. and Kanden Energy Solution Co., Inc.

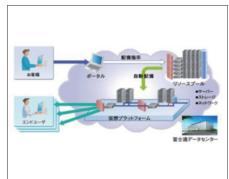


Energy saving of IT: using high energy efficiency IT equipment and improving the efficiency of operation by virtualization, etc

2012 METI Commerce and Information Policy Director-General's Awards

Servers are usually installed for each customer to provide security and reliability. Combining existing servers as a single virtual system substantially decreases the number of servers and power consumption.

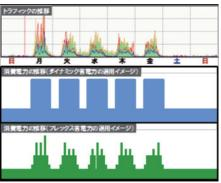
Fujitsu Limited



2012 W Green IT Award Judging Committee Special Awards

A network system with the following two technologies: dynamic energy-saving technology that switches on/off the networking devices depending on the traffic, and flexible energy-saving technology that carefully controls power for surplus functions

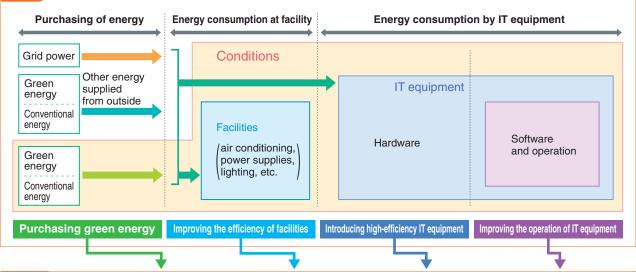
ALAXALA Networks Corporation



Outline of DPPE and How to Measure the Metric

The energy consumption in data centers can be measured in four phases. DPPE has four sub-metrics for each phase to comprehensively assess the energy efficiency.

The energy flow in data centers can be measured in four phases: purchasing of energy, use of facility, purchasing of IT equipment, and operation of IT equipment.



The eff	ficiency in these four pha	ases is calculated with co	prresponding metrics.			
	Purchasing of energy	Use of facility	Purchasing of IT equipment	Operation of IT equipment		
Sub-metric	Green Energy Coefficient GEC	Power Usage Effectiveness PUE	IT Equipment Efficiency ITEE	IT Equipment Utilization ITEU		
Formula	Green energy / Total energy consumption of the data center	Total energy consumption of the data center / Total energy consumption of IT equipment	Total rated capacity of IT equipment / Total rated power of IT equipment	Actual energy consumption of IT equipment / Total rated power of IT equipment		
Measurement	Actual measurement • The ratio of green energy to total energy consumption	Actual measurement • The ratio of total energy consumption to that of IT equipment	Specification values in catalogs • Energy efficiency values described in IT equipment catalogs	Combining actual values and specification values in catalogs • Utilization rate of IT equipment		
Improvement	Introducing photovoltaic power systems, etc.	of air conditioning systems with n		Improving the utilization rate of IT equipment and virtualizing		

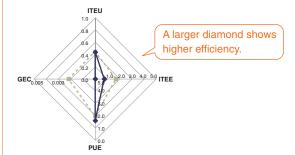
There are two assessment methods:

1 The four sub-metrics are arranged on a spider web chart to easily identify problems.

② A comprehensive assessment based on the four sub-metrics can show the improvement over time.

3-1 Assessment with a spider web chart

A spider web chart with the four sub-metrics shows the efficiency of the data center.



3-2 Comprehensive assessment of a data center

Productivity is obtained by dividing the amount of data processed by the energy consumption. The comprehensive metric is calculated by the four

sub-metrics to show the productivity:

$DPPE = ITEU \times ITEE \times (1/PUE) \times (1/(1-GEC))$

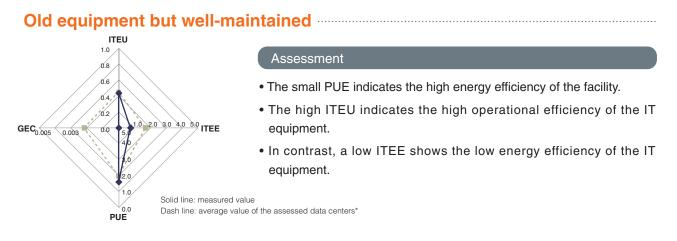
Example $0.42 \times 0.48 \times (1 / 1.76) \times (1 / (1 - 0)) = 0.11$

* A larger DPPE indicates higher energy efficiency.

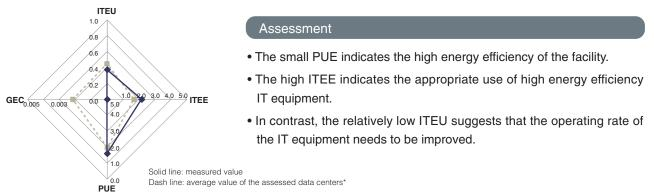
Assessment Examples

As a fiscal 2010/2011 project delegated by the Ministry of Economy, Trade and Industry, Japan (METI), GIPC assessed the energy efficiency in several data centers in Japan.

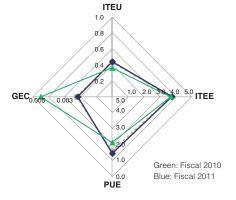
The results clearly show the characteristics of the data centers, proving that DPPE is a useful assessment tool.



New equipment with low utilization rate



Changes in efficiency of a single data center in two years



Assessment

- Almost the same ITEE values show no large changes in the IT equipment.
- The increased ITEU indicates the improved operating rate of the IT equipment.
- The PUE approaching 1 indicates the improved energy efficiency of the facility.
- The lower GEC may suggest no change in the amount of green energy even though the data center has expanded.

Note: ITEU and ITEE values vary depending on the configuration and operation of the IT equipment for the applications of the data center.

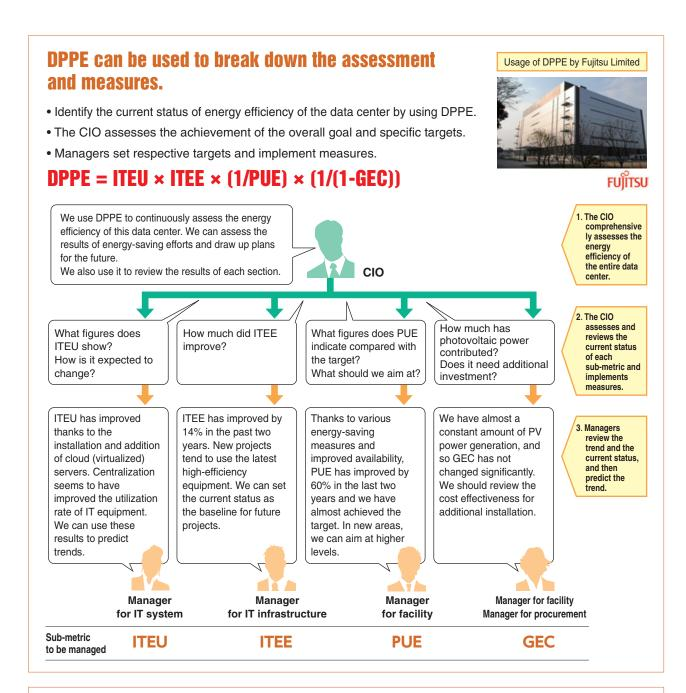
*Outline of DPPE measurement projects

- · Verifying the effectiveness of DPPE as a METI project
- Fiscal 2010 to 2011
- Participants: More than 20 data centers in Japan
 - and 2 data centers overseas (Singapore and Vietnam)
 - ▶ Brokerage systems, banking systems, ASP systems, cloud services
- Measurements in accordance with the DPPE measurement guideline

Measurement result						
Sub-metric	Average	Range				
PUE	1.8	1.4 – 2.3				
ITEE	1.6	0.1 – 3.9				
ITEU	0.4	0.3 – 0.6				
GEC	_	0-0.003				

How to Use DPPE

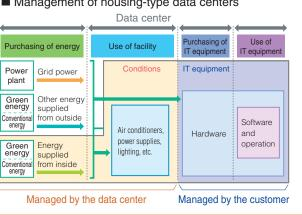
DPPE helps assess and effectively improve the efficiency of an entire data center and individual sections.



Housing-type data center

- Housing-type data centers, where IT equipment is brought in and managed by customers, can be assessed with PUE and GEC.
- The data center cannot improve the efficiency of customers' IT equipment.
- · However, the data center can improve PUE and GEC; the sub-metrics of DPPE can be managed separately.

Management of housing-type data centers



DPPE Q&A

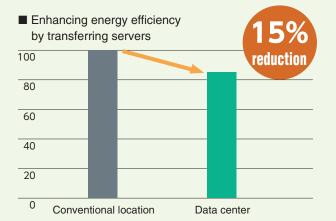
Question	Answer
What is the optimum value of each sub-metric?	In theory, a smaller PUE and larger GEC and ITEU (as close to 1 as possible), and larger ITEE represent better efficiency. However, the configuration and operation of IT equipment vary depending on the characteristics of the data center. We recommend clarifying the situation and then setting appropriate targets.
Can DPPE be used for data centers powered by natural gas or other sources?	Yes. The Conference for Harmonizing Global Metrics for Data Centers, in which GIPC participated, has defined the method of measuring PUE for data centers with energy sources other than electricity. DPPE can be calculated based on it. See the DPPE manual for details.
Does the DPPE calculation take into account technologies of cloud computing or virtualization?	Yes. ITEU takes those technologies into account. This sub-metric assesses how efficiently the virtualization and other technologies use IT equipment and improve the utilization rate.
Which IT equipment is the target of ITEE and ITEU?	DPPE assesses the energy efficiency of IT equipment in the three categories: servers for calculation, storage devices for accumulation, and network devices for transmission. DPPE does not cover other kinds of IT equipment.
Measuring ITEE and ITEU seems to require efforts.	To measure ITEE and ITEU, you must refer to the list of IT equipment in the data center and the values of energy efficiency in catalogs. With much IT equipment, the work might require substantial manpower. The list of IT equipment should be well-maintained. GIPC is planning to develop support tools.

High-efficiency Data Centers Achieve High Energy Efficiency Society

High-efficiency data centers will help create a high energy efficiency society.

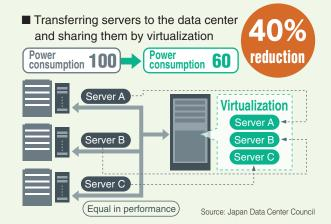
Enhancing energy efficiency by concentrating servers

Simply transferring servers from a space with low-efficiency air conditioning to the latest data center will substantially reduce the power consumption.



Enhancing energy efficiency by virtualization

Concentrating servers from individual offices into the data center and then sharing them will also significantly reduce the power consumption.




DPPE Measuring Tool and Relevant Information

GIPC offers a tool and information regarding DPPE on its website at: http://www.greenit-pc.jp/e/events/dppe/index.html

DPPE measurement guideline

The DPPE measurement guideline defines standardized methods of measuring DPPE at respective data centers and reporting the results.



DPPE manual

The DPPE manual describes the details of metrics to enhance the understanding of DPPE.

DPPE measuring tool

The DPPE measuring tool is a spreadsheet to calculate the value of metrics based on actual measured values.

4o		項目	紀入欄		単位	14210				
1	データセ	ンター識別	-	_	-					
2		データセンター名称(建物名)		JEITAデータセンターNO 東京都千代田区		事業者が適別できる名称 分析時の分類は都道府県名のみの予定 「2010/10」等記入				
3		住所または都道府県市区町村名								
- 4	刺定期的		2011年7月年月		-					
5	_	制定月(西晋年月)			年月					
6	_	制定開始日	2011	2011年7月1日		違中	途中開始の場合[2010/10/10]等記入			
- 7		测定终了日			日月年 日の	途中修了の場合「2010/10/15」等記入				0.5
- 8	_	測定日数	-	3	8	_		_		
	システムNo	システム名	①各システム の総演費エネ ルギー		②各システム の総定格消費 エネルギー		③各システムの総定格能力	Work	⑤各システムの総定格電力 (その他機器 除く)	W
11		JEITAクラウドシステム001	86,400		362,412		1,158,408		295,450	
12		JEITAクラウドシステム002		kWh	80,000		15,000		2,940	
13		JEITAクラウドシステム003	43,200		180,684		578,346		147,000	
14		JEITA業利システム	86,400		361,368		1,156,692		294,000	
15		JEITAファイルシステム	172,800		722,736		2.313,384		588,000	
16		JEITAハウジングサービス001	69,120		289,094		925,354		235,200	
17		JEITAハウジングサービス002	34,560		144,547		462,677		117,600	
18		JEITAハウジングサービス003	17,280		72.274		231,338		58,800	
19		JEITAハウジングサービス004	259,200		1,064,104		3,470,077		882,000	
20		JEITAハウジングサービス005	129,600		542.052		1.735.038		441,000	
21		システム合計	899,424	p.wh	3,839,271	D/M/h	12,046,312	Filterk	3.061,990	W.
	_					_		-		
23		合計ITEU	0.234	-	モンシステム語言	88.X	*n=-/2/	274	定格消費エキノ	14-
24		AHTTE	3.93	-	インシステム変	6 82 7	合計/ボシステ	- <u>7 (1</u>)	と称電力	
		2-9-PUE	2.348	-	別種記入シー	10-12	書き与し			
22	7-90 DPPE	2/9-GEC	0.0538	_	別紙記入シー	17-5	書き与し			

Other references

• "Guideline for PUE/DCiE measurement, ver. 2.2" Japan Data Center Council (http://www.jdcc.or.jp/english/index.html)

Global Standardization of DPPE

- GIPC and the METI are actively holding discussions with key public and private-sector entities from other regions (The Green Grid, Department of Energy, Environmental Protection Agency of the US, and EC Code of Conduct of Europe) in order to define effective metrics for measuring and assessing the energy efficiency of data centers. Since fiscal 2008, these organizations have regularly held international conferences and teleconferences to work together on the global standardization of energy efficiency metrics. GIPC and the METI propose DPPE in this discussion.
- GIPC and the METI are also actively promoting DPPE in ISO/IEC JTC1 SC39.



Inquiries

For more details about DPPE and how to join, please contact us. The Green IT Promotion Council welcomes those who are interested in the development and promotion of DPPE. Green IT Promotion Office / Environmental Affairs Department Japan Electronics and Information Technology Industries Association Fifth floor, Ote Center Bldg., 1-1-3, Otemachi, Chiyoda-ku, Tokyo 100-0004 E-mail: greenit@jeita.or.jp TEL: +81-3-5218-1055