### **JEITA**

Standard of Japan Electronics and Information Technology Industries Association

#### EIAJ ED - 7500A-1

# Standard for the dimentions of Semiconductor devices (Discrete semiconductor devices)

Established in April, 2002

Prepared by

Technical Standardization Committee on Semiconductor Device Package

Published by

Japan Electronics and Information Technology Industries Association

11, Kanda-Surugadai 3-chome, Chiyoda-ku, Tokyo 101-0062, Japan Printed in Japan



Standard of Japan Electronics and Information Technology Industries Association

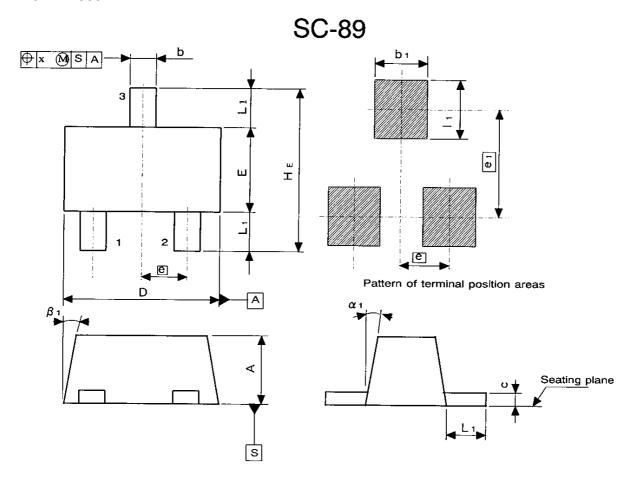
## Standards for the dimensions of semiconductor devices (Discrete semiconductor devices)

#### 1. SCOPE

This standard stipulates Outline Drawings of discrete semiconductor devices.

#### 2. **DEFINITION OF TERMS**

Definition in this standard generally follows JEITA STANDARD **EIAJ ED-7300** with some additions for new definitions.

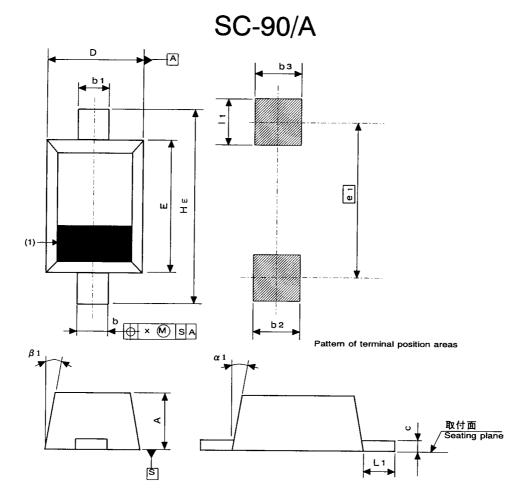


	CODE		SC-89	
	照合文字 Ref.	最小值 min.	標準値 nom.	最大値 max.
	Α	0.60	0.70	0.80
	b	0.23	0.28	0.33
	С	0.10	0.15	0.20
- d	D	1.50	1.60	1.70
Group 1	e	-	0.50	
ซิ	E	0.75	0.85	0.95
	HE	1.50	1.60	1.70
	Х	-		0.20
	L <sub>1</sub>	0.30	0.40	0.50

			UNIT:	mm(゛)
l	CODE		SC-89	
	照合文字 Ref.	最小値 min.	標準値 nom.	最大値 max.
	b <sub>1</sub>	-	0.53	_
Group 2	l <sub>1</sub>	_	0.60	_
no	e₁	-	1.10	
ซิ	$\alpha_1$			10°
	$\beta_1$		<u> </u>	10°

注(1) パッケージ裏面に端子の一部が露出している。

Note(1) Terminals are partially uncovered on the bottom of package body.



					UN	IT:mm(°)	
	CODE		SC-90			SC-90A	
	照合文字	最小値	標準値	最大値	最小値	標準値	最大値
	Ref.	min.	nom.	max.	min.	nom.	max.
<u> </u>	A	0.65	0.75	0.85	0.65	0.75	0.85
1	b	0.25	_	0.40	0.40		0.60
-	b <sub>1</sub>	0.25	<del>-</del>	0.40	0.25		0.40
Group	С	0.05		0.26	0.05	<del>-</del>	0.26
2	D	1.15	1.25	1.35	1.15	1.25	1.35
اق	Ε	1.60	1.70	1.80	1.60	1.70	1.80
	H <sub>E</sub>	2.30	2.50	2.70	2.30	2.50	2.70
	х	_		0.10		_	0.10
	L <sub>1</sub>	0.30	0.40	0.50	0.30	0.40	0.50
	b <sub>2</sub>	_	0.50	_	_	0.70	_
7	b <sub>3</sub>	_	0.50	_	_	0.70	
фn	l <sub>1</sub>		0.70	_	_	0.70	_
Group	e₁		2.00		_	2.00	_
ا	$\alpha_1$	_	-	10°	_		10°
	eta 1		_	10°			10°

注(1) 指標の位置を示す。

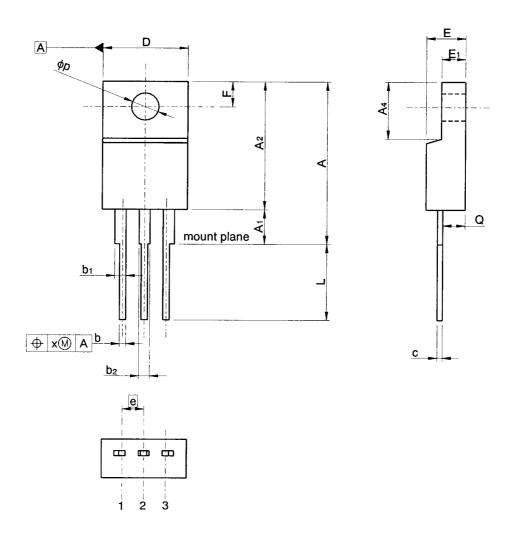
Note (1) The position of an index

注(2) パッケージ裏面に端子の一部が露出している。

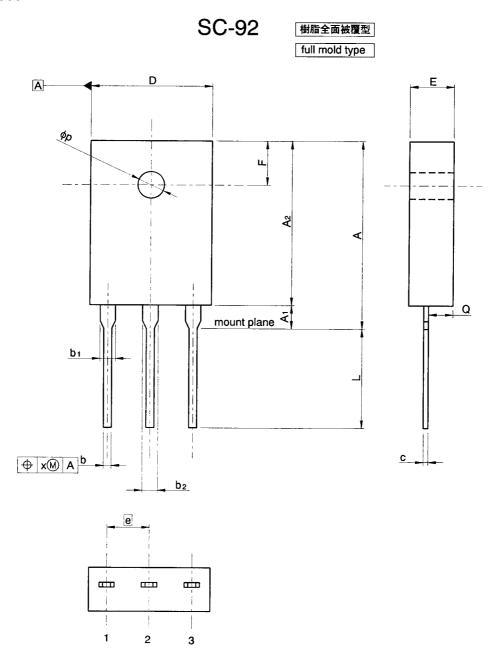
Note (2) Terminals are partially uncovered on the bottom of package body.

SC-91/A

樹脂全面被覆型 full mold type



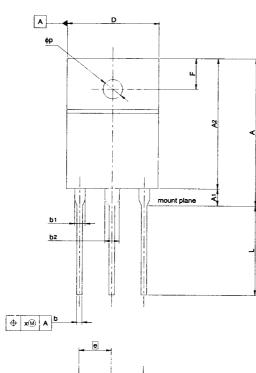
						<u>U</u>	NIT : mm
	CODE		SC-91			SC-91A	\
	照合文字	最小値	標準値	最大値	最小値	標準値	最大値
	Ref.	min.	nom.	max.	min.	nom.	max.
	D	9.6	-	10.3	9.6	-	10.3
	E	4.3	•	4.8	4.3	-	4.8
	E <sub>1</sub>	2.5		3.1	2.5	-	3.1
	Α	17.9	-	20.2	18.3	-	21.1
	A <sub>1</sub>	3.4	•	4.7	3.8	-	5.6
	A <sub>2</sub>	14.5		15.5	14.5	-	15.5
-	A4	6.2	•	7.2	6.2		7.2
Group1	b	0.5	•	1.0	0.5	-	1.0
Ğ	b <sub>1</sub>	0.95	-	1.7	0.74	-	1.7
	b <sub>2</sub>	0.95	-	1.6	0.74	-	1.6
	С	0.4		8.0	0.6	•	0.9
	е		2.54			2.54	
	р	3.0	-	3.4	3.0	-	3.4
	Q	2.3	-	2.9	2.1	-	3.1
	F	2.4	•	3.5	2.4	-	3.5
	Х	-	-	0.5	_	,	0.5
	L	8.3		-	7.4	-	-

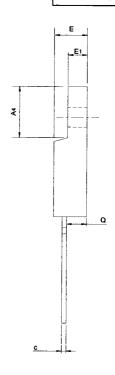


				UNIT : mm
	CODE		SC-92	
	照合文字	最小値	標準値	最大値
	Ref.	min.	nom.	max.
	D	14.7	-	16.3
	E	4.7	-	6.5
	Α	22.9	-	25.1
	A <sub>1</sub>	2.4	-	3.6
	A <sub>2</sub>	20.5	21.0	21.5
=	b	8.0	-	1.25
Group1	b <sub>1</sub>	1.5	-	2.4
Ď	b <sub>2</sub>	1.75	2.0	2.4
	С	0.4	0.6	0.85
	e		5.45	
	р	3.0	-	3.8
	Q	1.9	-	4.3
	F	5.0	-	6.3
	×	-	-	0.5
	L	12.1	-	

樹脂全面被覆型

full mold type

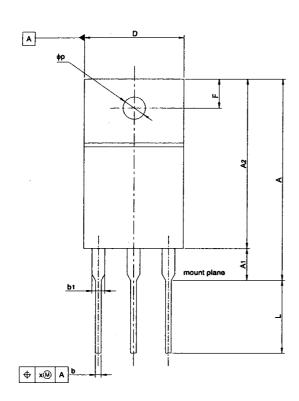


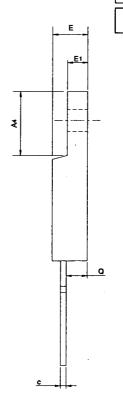


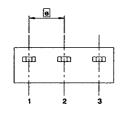
		···		UNIT.IIIII
	CODE		SC-93	
	照合文字	最小値	標準値	最大値
	Ref.	min.	nom.	max.
	Α	22.3	_	27.1
	A <sub>1</sub>	1.1		4.6
	A <sub>2</sub>	21.2	_	22.5
	A <sub>4</sub>	7.7	_	9.6
ĺ	b	0.56	_	1.3
	b <sub>1</sub>	1.3	_	2.3
	b <sub>2</sub>	1.8		3.1
됩	С	0.4		1.1
Group1	D	14.7		16.3
ច	Е	5.2	_	5.9
	e		5.45	_
	E <sub>1</sub>	2.8		3.7
	F	4.7	_	5.7
	L	12.4	<del></del>	
	р	3.0	-	3.6
	Q	2.9	_	3.8
	X		<del></del>	0.5

樹脂全面被覆型

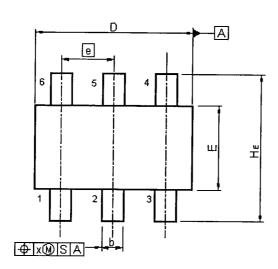
full mold type

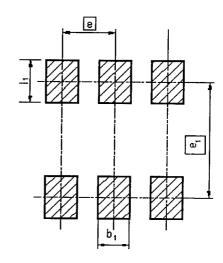




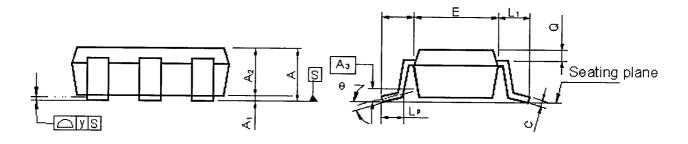


	<del></del>		ONTLINI
CODE		SC-94	
照合文字	最小値	標準値	最大値
Ref.	min.	nom.	max.
Α	26.0		32.7
A <sub>1</sub>	<del>-</del>	_	5.7
A <sub>2</sub>	26.0		27.0
$A_4$	_	10.0	
b	0.6		1.2
b <sub>1</sub>	1.75		2.3
С	0.6		1.15
D	15.0	15.5	16.0
E	5.2	5.5	5.8
e		5.45	
E <sub>1</sub>	2.7		3.3
F	4.4	4.5	4.6
L	10.7		
р	3.1		3.9
Q		3.3	
X	_		0.5
	照合文字 Ref. A A <sub>1</sub> A <sub>2</sub> A <sub>4</sub> b b b <sub>1</sub> c D E e e E <sub>1</sub> F L	照合文字 最小值 min.  A 26.0  A <sub>1</sub> — 26.0  A <sub>2</sub> 26.0  A <sub>4</sub> — b 0.6  b <sub>1</sub> 1.75  c 0.6  D 15.0  E 5.2  e — E <sub>1</sub> 2.7  F 4.4  L 10.7  p 3.1  Q —	照合文字





Pattern of terminal Position areas

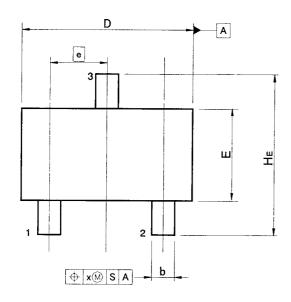


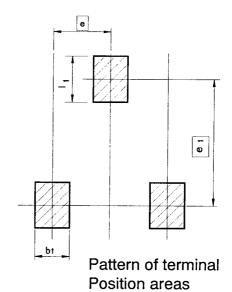
	CODE		SC-95	
	照合文字	最小値	標準値	最大値
	Ref.	min.	nom.	max.
	Α	0.80	_	1.10
	A <sub>1</sub>	0.00	-	0.15
	A <sub>2</sub>	0.80	0.90	1.00
	A <sub>3</sub>	-	0.25	-
	b	0.25	-	0.50
0.1	С	0.10	-	0.26
Group 1	D	2.70	2.90	3.10
Gre	е	-	0.95	•
	E	1.35	-	1.75
	HE	2.60	2.80	3.00
ĺ	X	_	-	0.20
	У	-	-	0.10
	θ	0°	-	8°
	Lp	0.20	-	0.60
	L <sub>1</sub>	0.50	-	0.75

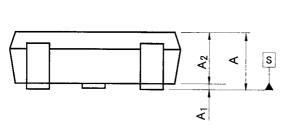
#### UNIT:mm(°)

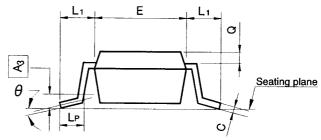
	CODE	SC-95			
	照合文字	最小値	標準値	最大値	
	Ref.	min.	nom.	max.	
	Q	-	0.20		
Group 2	b <sub>1</sub>	-	0.70	•	
	e <sub>1</sub>	-	2.25	-	
	l <sub>1</sub>	-	0.80	-	

SC-96





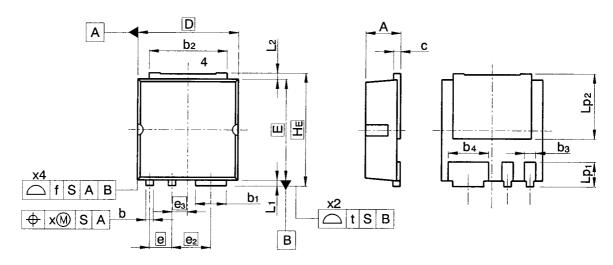


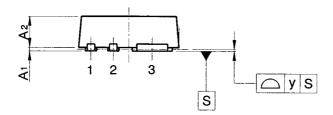


#### UNIT:mm(°)

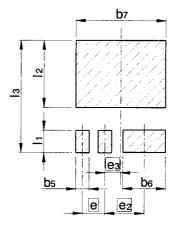
	CODE		SC-96	
	照合文字	最小値	標準値	最大値
	Ref.	min.	nom.	max.
	A	0.80		1.10
	A <sub>1</sub>	0.00	-	0.15
	A <sub>2</sub>	0.80	0.90	1.00
	$A_3$	<del>-</del>	0. 25	-
	b	0.25	_	0.50
-	С	0.10		0.26
Group 1	D	2.70	2.90	3.10
Gre	е	-	0.95	-
	E	1.35	-	1.75
'	H <sub>E</sub>	2.60	2.80	3.00
	Х	-	-	0.20
	θ	0°	_	8°
1	Lp	0.20		0.60
	L <sub>1</sub>	0.50	_	0.75

	CODE		SC-96	
	照合文字	最小値	標準値	最大値
	Ref.	min.	nom.	max.
	Q		0.20	_
22	b <sub>i</sub>	-	0.70	-
Group 2	e i	_	2. 25	_
٥	l ,	_	0.80	_



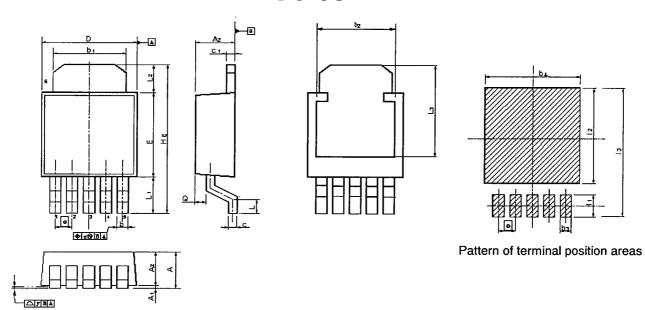


	CODE		SC-97	-
	照合文字	最小値	標準値	最大値
	Ref.	min.	nom.	max.
	D E		9.0	
	E		9.0	
	f			0.2
	HE		10.0	
1	A			3.0
	A <sub>1</sub>	0	0.05	0.1
	A <sub>2</sub>	2.6	2.8	3.0
	b	0.8	1.0	1.2
	b <sub>1</sub>	3.4	3.6	3.8
	b <sub>2</sub>	6.8	7.0	7.2
7	рз	8.0	1.1	1.4
Group1	b4	3.4	3.8	4.2
lö	С	0.3	0.4	0.5
1	е		2.0	
	<b>e</b> 2		3.5	
	<b>e</b> 3		1.5	
ŀ	L <sub>1</sub>	0.3		0.7
İ	L2	0.3		0.8
	Lp <sub>1</sub>	2.0	2.2	2.4
	Lp2	5.65	5.85	6.05
	X			0.1
	У			0.1
	t			0.4
	<b>b</b> 5		1.5	
	b <sub>6</sub>		4.3	
E É	<b>b</b> 7		7.2	
Group2	l <sub>1</sub>		3.2	
ا ق	12		6.05	
	l3		10.4	

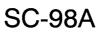


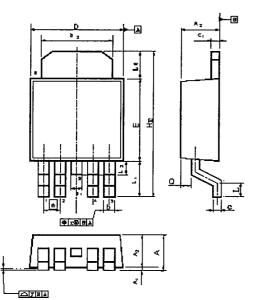
Pattern of terminal position areas

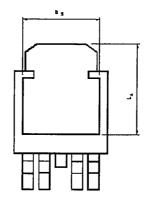
SC-98

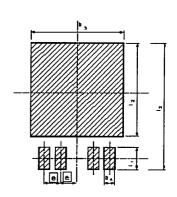


	CODE		SC-98	1411.111111
	照合文字	最小値	標準値	最大値
	Ref.	min.	nom.	Max.
	A	1.80	_	3. 25
	A <sub>t</sub>	0.00	_	0.45
	A <sub>2</sub>	1.80	_	2.80
	b	0.30	_	0.80
	bı	4.70	-	5.70
	$b_2$	_	_	6.70
	С	0.35	-	0.65
_	$C_1$	0.30	-	0.70
<u>q</u>	D	6.30	_	6.70
Group 1	e	-	1.27	-
9	E	5.00	-	6.00
	$H_{\rm E}$	8.90	_	10.3
	L	0.30	_	1.50
	$L_{t}$	2.00	_	3.00
	$L_2$	1.30	-	2. 20
	$L_3$		-	8. 20
	X	_	_	0.35
	у	_	-	0.10
	Q	0.30	_	1.45
~	$b_3$	_	1.15	
Group 2	$b_4$	_	6.70	_
roı	l 1	-	2.90	-
១	l 2	-	8. 20	-
	l <sub>3</sub>	_	10.3	





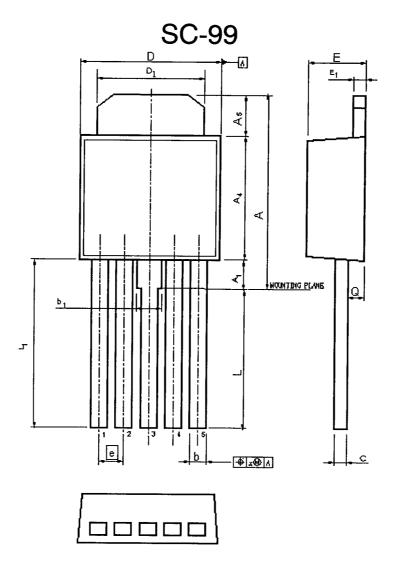




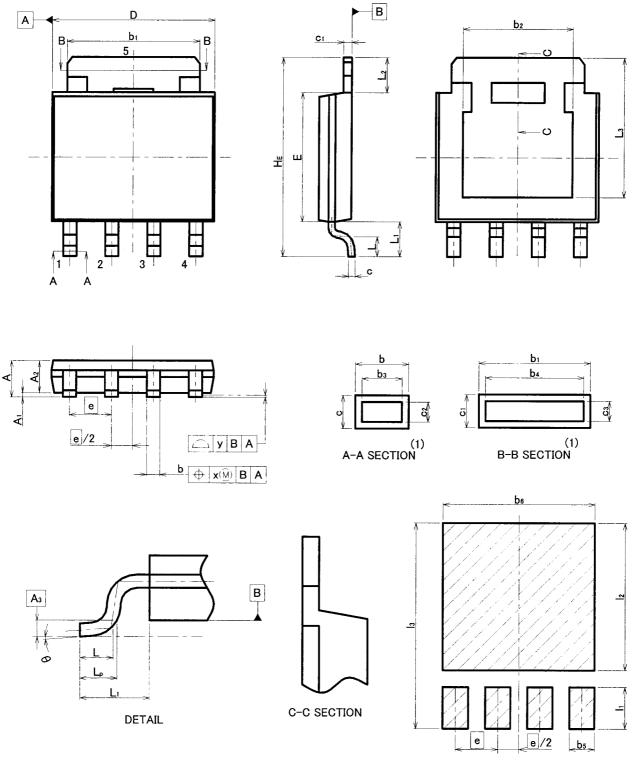
Pattern of terminal Position areas

•		_		
1	N	٠.	m	m

	CODE		SC-98AA			SC-98AB	
	照合文字	最小值	標準値	最大値	最小値	標準値	最大値
	Ref.	min.	nom.	max.	min.	nom.	max.
	A	1.80	-	3. 25	1.80	-	3. 25
	$A_1$	0.00	_	0.45	0.00	_	0.45
	A <sub>2</sub>	1.80	-	2.80	1.80	-	2.80
	b	0.30	-	0.80	0.30	-	0.80
	b <sub>1</sub>	0.40	-	0.80	0.40	_	0.80
	$b_2$	4.70	-	5.70	4.70	_	5.70
	$b_3$	-	-	6.70	-	-	6.70
	С	0.35	_	0.65	0.35	1	0.65
l _ l	$C_1$	0.30	-	0.70	0.30	-	0.70
<u>a</u>	D	6.30	-	6.70	6.30	1	6.70
Group 1	е	-	1.27	-		1.30	-
	E	5.00	1	6.00	5.00	-	6.00
	H <sub>E</sub>	8.90	-	10.3	8.90	-	10.3
	L	0.30	-	1.50	0.30	1	1.50
	L	2.00	-	3.00	2.00	-	3.00
	L <sub>2</sub>	0.50	-	1.10	0.50	1	1.10
	$L_3$	1.30		2.20	1.30	1	2.20
	L <sub>4</sub>	-	_	8. 20	1		8.20
	Х	-		0.35	_	-	0.35
	у	-	-	0.10		•	0.10
	Q	0.30	-	1.45	0.30	-	1.45
~	$b_4$	-	1.15	_	_	1.15	-
유	$b_{\mathfrak{s}}$	_	6.70	-	-	6.70	-
Group 2	1,	_	2.90		_	2.90	_
ا ا	1,	_	8.20	_	_	8.20	-
	l <sub>3</sub>	-	10.3		-	10.3	_



	CODE		00 00			00 004	
			SC-99			SC-99A	
	照合文字	最小値	標準値	最大値	最小値	標準値	最大値
	Ref.	min.	nom.	max.	min.	nom.	max.
	A	7. 70	_	9. 50	7. 70	_	9.50
	A <sub>1</sub>	1.40	-	1.80	1.40	-	1.80
	$A_4$	5.00	_	6.00	5.00	_	6.00
	$A_5$	1.30	_	1.70	1.30	-	1.70
	b	0.30	_	0.80	0.30	_	0.80
	b <sub>i</sub>	0.40	_	1.10	0.40	_	1.10
-	c	0.40	_	0.60	0.40	_	0.60
dn	D	6.30	_	6.70	6.30	-	6.70
Group	$D_1$	4.80	_	5. 20	4.80	-	5. 20
	E	2.10		2.50	2.10	_	2.50
	$E_i$	0.30	-	0.70	0.30	-	0.70
	е	-	1. 27	_	-	1.30	-
	L	5. 20	_	7.60	5. 20	-	7.60
	$L_1$	7. 00	_	9.00	7.00	_	9.00
	Q	0.67	_	1.30	0.67	-	1.30
	X	-		0.35	_	-	0.35



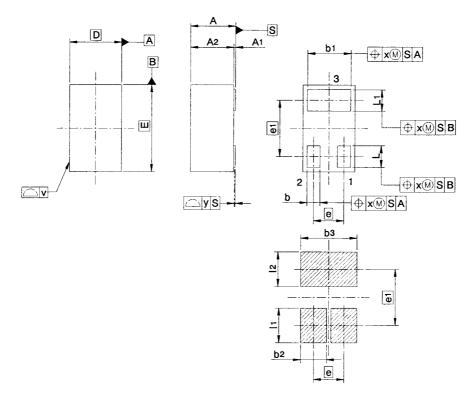
Pattern of terminal position areas.

UNIT: mm (°)

	CODE		00 400					<u></u>	UNIT	
	CODE		SC-100			SC-100A			SC-100E	
	照合文字	最小値	標準値	最大值	最小値	標準値	最大值	最小值	標準値	最大值
	Ref.	min.	nom.	max.	min.	nom.	max.	min.	nom.	max.
	Α	1.01	1.05	1.20	0.81	0.90	1.00	0.66	0.70	0.80
	Αı	0.00		0.25	0.00	-	0.25	0.00		0.25
	A2	0.95	1.00	1.10	0.75	0.85	0.90	0.60	0.65	0.70
	Аз	_	0.25	_	_	0.25	-	1	0.25	_
	b	0.35	0.42	0.50	0.35	0.42	0.50	0.35	0.42	0.50
	b1			4.41		-	4.41	-	_	4.41
	b2	_	3.30		_	3.30	-	_	3.30	
1	b3	0.32	0.40	0.46	0.32	0.40	0.46	0.32	0.40	0.46
1 }	b4	_	4.00	4.21		4.00	4.21	-	4.00	4.21
	c	0.19	0.22	0.30	0.17	0.20	0.25	0.16	0.19	0.22
	C1	0.22	0.27	0.30	0.17	0.22	0.25	0.16	0.19	0.22
_ _	C2	0.17	0.20	0.23	0.15	0.18	0.21	0.14	0.17	0.20
Group	C3	0.19	0.25	0.28	0.17	0.20	0.23	0.14	0.17	0.20
Ġ	D	4.80		5.00	4.80	-	5.00	4.80	-	5.00
l	E	3.80	_	4.10	3.80	_	4.10	3.80	_	4.10
	е	_	1.27	-	-	1.27		- 1	1.27	_
ΙI	HE	5.80		6.20	5.80	_	6.20	5.80		6.20
1 1	L		0.60	0.85	<del>-</del>	0.60	0.85	- 1	0.60	0.85
H	L <sub>1</sub>	0.80		1.30	0.80		1.30	0.80	_	1.30
	L2	0.80		1.30	0.80	-	1.30	0.80		1.30
IJ	L3	-	-	4.20		-	4.20	-	- 1	4.20
1 1	Lp	0.40		1.00	0.40	_	1.00	0.40	_	1.00
ll	Х	-		0.25		-	0.25	-		0.25
	У	_		0.10	-		0.10	_		0.10
	θ	0°	]	8°	0°	-	8°	0°	-	8°
	11		1.25			1.25	_	-	1.25	
p 2	12	-	4.20	-		4.20		_	4.20	
Group	l <u>3</u>		6.20	-		6.20	_	-	6.20	
छे	b5		0.75	-		0.75		_	0.75	-
ll	b6	_	4.41			4.41	-	- 1	4.41	_

注(1) 端子断面の寸法は、端子先端から 0.1mm と 0.25mm の範囲内に適用する。

**Note(1)** The dimensions of the terminal section apply to the ranges of 0.1mm and 0.25mm from the end of a terminal.

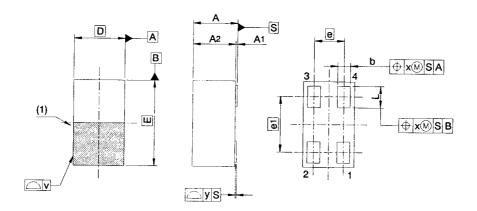


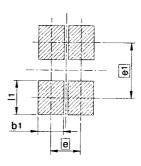
Pattern of terminal position areas

	CODE		SC-101	
	照合文字	最小値	標準値	最大値
	Ref.	min.	nom.	max.
	A	0.45		0.60
	$A_1$	0.00		0.05
	$A_2$	0.40	_	0.60
	b	0.10	0.15	0. 20
	$b_1$	0.45	0.50	0.55
_	D	_	0.60	_
dn	E		1.00	<del></del>
Group 1	e		0.35	_
	$e_1$	_	0.65	
	L	0. 20	0. 25	0.30
	$L_1$	0. 20	0. 25	0.30
	V			0.05
	Х			0.10
	v	_		0.03

	CODE	SC-101				
	照合文字	最小値	標準値	最大値		
	Ref.	min.	nom.	max.		
2	$b_2$	_	0.30	_		
Group 2	$b_3$	_	0.65	_		
Gro	1,	-	0.40	_		
	l <sub>2</sub>		0.40	_		

### SC-102





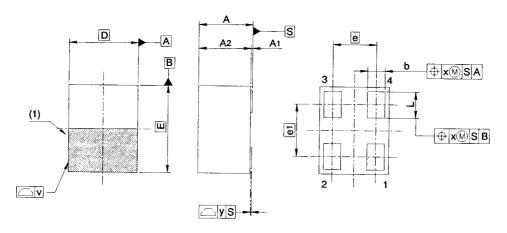
Pattern of terminal position areas

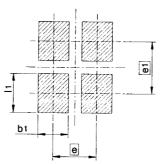
	CODE		SC-102	
	照合文字	最小値	標準値	最大値
	Ref.	min.	nom.	max.
	A	0.45	_	0.60
	$A_1$	0.00	_	0.05
	$A_2$	0.40	_	0.60
	b	0.10	0.15	0. 20
	D	_	0.60	_
Group 1	E	_	1.00	
Gro	e		0.35	
	$[e_1]$		0.65	_
	L	0.20	0.25	0.30
	v	_		0.05
	Х		_	0.10
	у		_	0.03

注(1) 指標の位置を示す。

Note(1) The position of an index.

	CODE	CODE SC-102				
	照合文字	最小値	標準値	最大値		
	Ref.	min.	nom.	max.		
Group 2	b <sub>1</sub>		0.30			
Gro	l <sub>1</sub>	_	0.40			





Pattern of terminal position areas

	<del></del>			
	CODE		SC-103	
	照合文字	最小値	標準値	最大値
	Ref.	min.	nom.	max.
	A	0.55	_	0.65
	$A_1$	0.00		0.05
	A <sub>2</sub>	0.50		0.65
	b	0.15	0. 20	0. 25
_	D	<del>_</del>	0.80	_
Group 1	E	_	1.00	
g	e		0.50	
	$e_1$	_	0.60	
	L	0. 25	0.30	0.35
	V	_	_	0.05
	Х	_	_	0.10
	у	<del></del>	_	0.03

注(1) 指標の位置を示す。

Note(1) The position of an index.

	CODE		SC-103	
	照合文字	最小値	標準値	最大値
	Ref.	min.	nom.	max.
Group	$\mathbf{b}_1$		0.35	
ğ	l <sub>1</sub>		0.45	

#### **Explanatory Notes**

#### 1. Purpose of establishment

In 1996, **EIAJ ED-7500A** was established to combine the standards which were published before. This JEITA STANDARD **EIAJ ED-7500A-1** establishes as additional edition for standards (SC-89 ~ SC-103) established after **EIAJ ED-7500A**.

(1) EIAJ ED-7500 Established in May, 1990.

Abolished by **EIAJ ED-7500A** establishment. (SC-1 ~ SC-70, TB-1 ~ TB-30, TC-1 ~ TC-19)

(2) EIAJ ED-7500-1 Established in February, 1992.

(SC-71 ~ SC-74A) Abolished by **EIAJ ED-7500A** establishment.

(3) EIAJ ED-7500-2 Established in May, 1995.

(SC-75 ~ SC-84) Abolished by EIAJ ED-7500A establishment.

**(4) EIAJ ED-7500A** Revised in July, 1996.

(SC-1 ~ SC-88A, TB-1 ~ TB-30, TC-1 ~ TC-19)

#### 2. Progress of discussions

**EIAJ ED-7500A** had unmatched points with **EIAJ ED-7300** (Recommended Practice on General Rules for the Preparation of Outline Drawings of Semiconductor Packages). The drawings in **EIAJ ED-7500A-1** which was established this time are defined following to **EIAJ ED-7300**.

The contents which were defined newly are established as "Manual for the standard of discrete semiconductor devices" (the tentative name) after coordinated with IEC standard.

#### 3. Examination members

This standard has been examined mainly by the Sub-committee on Discrete Semiconductor Device Package of the Technical Standardization Committee on Semiconductor Device Package. The following shows the examination members.

<Technical Standardization Committee on Semiconductor Device Package>

Chairperson Sony Corporation Kazuo Nishiyama

<Sub-Committee of Discrete Semiconductor Device Package>

Chair Hitachi, LTD. Akio Mikami Vice-chair Rohm Co., LTD. Yoshitaka Horie Members Sanyo Electric Co., LTD. Hirokazu Fukuda Shindengen Electric Mfg. Co., LTD. Takahiro Ohnishi Toshiba Corp. Masahiko Sakurai NEC Corp. Takanori Yamashita Masahide Kohno Philips Japan, Ltd. Fuji Electric Co., LTD. Atsushi Maruyama Matsushita Electric Industrial Co., Ltd. Masafumi Onoue Mitsubishi Electronic Corp. Toshihiro Miyazaki